

**Research Article** 

# Distribution of Asian clams *Corbicula fluminea* (Müller, 1774) and *C. fluminalis* (Müller, 1774) in Serbia

Momir Paunović<sup>1</sup>\*, Bela Csányi<sup>2</sup>, Slobodan Knežević<sup>3</sup>, Vladica Simić<sup>4</sup>, Draženko Nenadić<sup>3</sup>, Dunja Jakovčev-Todorović<sup>1</sup>, Bojana Stojanović<sup>1</sup> and Predrag Cakić<sup>1</sup>

<sup>1</sup>Institute for Biological Research, 142 despota Stefana Blvd, 11060 Belgrade, Serbia

<sup>2</sup>Environmental Protection and Water Management Research Institute (VITUKI Kht), Budapest, Hungary

<sup>3</sup>Faculty of Mining and Geology, University of Belgrade, Serbia

<sup>4</sup>Institute of Biology and Ecology, Faculty of Science, University of Kragujevac, Serbia

\*Corresponding author

*E-mail: mpaunovi@ibiss.bg.ac.yu* 

Received: 8 March 2007 / Accepted: 10 May 2007

#### Abstract

Among numerous recently introduced species in Serbian waters, two new mussel taxa were detected. The aim of this paper is to present the current distribution of two morphotypes of the Asiatic clam - *Corbicula fluminea* (Müller, 1774) and *C. fluminalis* (Müller, 1774), in order to discuss pathways of dispersal and reasons for successful adaptation. According to our results, the morphotype *C. fluminea* is better adapted to local environmental conditions, while *C. fluminalis* has rarely been found in Serbia. At present, Asiatic clams are widespread within potamon-type rivers that are under the influence of hydro-morphological alterations and exposed to intensive ship traffic. The distribution of *Corbicula*, as well as some other alien aquatic invertebrate taxa (*Branchiura sowerbyi, Anodonta woodiana, Orconectes limosus*), indicate that heavily modified waterways are suitable recipient areas for species introduction and adaptation. *Corbicula* gen. sp. is a characteristic taxa for Pleistocene interglacial deposits in the Pannonian Plain. The comparison between Pleistocene and recent taxa is necessary in order to categorize *Corbicula* as either introduced or reintroduced taxa.

Key words: aquatic invasive species, Corbicula, Danube River, southern invasion corridor

#### Introduction

In this paper we present the distribution of two mussel taxa, Corbicula fluminea (Müller, 1774) and C. fluminalis (Müller, 1774) (Mollusca: Bivalvia: Veneroida: Corbiculidae) (Asian Clams) in Serbian water. In addition to Serbian investigation waters. this includes transboundary rivers i.e. sectors of the Danube which are shared with Croatia and Romania, as well as bordering regions with Hungary - the Danube and the Tisza River.

As ship traffic has been underlined as one of the major factors in the dispersal of species beyond their natural range, waterways are under particular pressure (Galil et al. 2007). High pressure of invasions has been already documented for the Danube (Cakic et al. 2004, Simonovic et al. 2001 2006, Berneth et al. 2002, Paunovic et al. 2004, 2005, Pavlovic et al. 2006), the Sava (Paunovic 2004), and the Tisza (Csányi 2002) Rivers.

#### Study area, Materials and Methods

Within macroinvertebrate investigations, performed in Serbian waters during the period 1998-2006, special attention was focused on the distribution of Asian clams. These investigations were intensive from 2004-2006, during implementation programmes for the EU Water Framework Directive (WFD 2000) in Serbia. We sampled 351 sampling sites in running and standing




Figure 1. Corbicula fluminea from the Danube River, site Stara Palanka (Photo by Bela Csányi).

Table 1. Relative abundance description sheet.




Figure 2. *Corbicula fluminalis* from the Danube River, site Stara Palanka (Photo by Bela Csányi).

Description	No. of individuals per sample* or per m <sup>2</sup> **	Relative abundance
Single record	1-2	1
Low abundance	3-4	2
Medium abundance	4-20	3
Abundant	20-100	4
Very abundant	>100	5
UN	-	unknown

\*In the case of semi-quantitative sampling; one sample cover area of approx. one  $m^2$ ;

\*\*In the case of quantitative sampling

waters, likely to give us an adequate description of the range of Asian clams through-out Serbia.

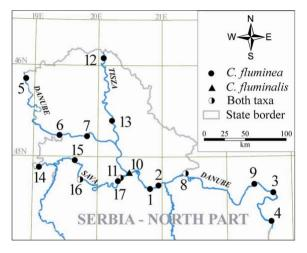
Benthic samples were collected by various techniques – benthic hand nets (semi-quantitative technique), dredging, hydraulic polyp sampler (qualitative techniques), Van Veen and Eckman grabs (quantitative sampling). Diving was also performed to collect the mussels. During the diving, the evaluation of abundance was performed, by using quadrates  $(0.25m^2)$ . In areas where the Asian clams could be expected (larger rivers and reservoirs), the bank area (shallow water and flooding zone) was inspected by detailed examination of available habitats. In addition, we checked zones of dredged gravel and cobbles, by visual examination of dredged material, in order to find empty shells of Asian clams as proof of past or current presence in a particular area. Relative abundance was evaluated according to scale presented in the Table 1.

The coordinates (latitude and longitude) of the sampling points were measured by "Garmin eTrex" GPS and mapped by using ArcMap software.

### Results

Two representatives of the genus *Corbicula* (Mollusca: Bivalvia: Corbiculidae) have been found in Serbian waters (Figures 1 and 2).

In spring 1998, numerous empty shells of *C. fluminea* were found in the Danube River at Oresac (Site 1; Annex and Figure 3.). The shells were collected accidentally, by fishermen nets. In autumn of the same year, the first live specimen was collected at the same location. This was the first time *C. fluminea* was recorded in Serbian waters.



**Figure 3.** Distribution of *C. fluminea* and *C. fluminalis* in Serbia – site numbers as in the Annex.

In the period of follow-up investigations (1999-2006), sampling methods indicated that C. fluminea became more frequent and abundant in the Danube River. Thus, several new sites for C. fluminea were recorded during 2000, from the lower Serbian Danube (Figure 3): Smederevo (Site 2), Mala Vrbica (Site 3) and Radujevac (Site 4) (VITUKI 2000). During an investigation of the Serbian sector of the Danube River (2001, river km 1429-926) (JDS-ITR National Report 2002), C. fluminea was recorded at six sites within habitats where bottom substrate consisted mostly of fine sand (mineral substrate classification according to Verdonschot 1999: grains are visibly perceptible; 0.125-0.5 mm); Bezdan/ Batina (Site 5); Backa Palanka (Site 6); Novi Sad (Site 7), Stara Palanka/Ram (Site 8), Tekija/Orsava (Site 9) and Mala Vrbica/Simijan (Site 3).

Paunovic (2004) reported *C. fluminea* from the lowest section of the Sava River (Site 11). During the 2006 River Sava Survey, *C. fluminea* was recorded at four additional sites; Jamena (Site 14); Sremska Mitrovica (Site 15); Sabac (Site 16) and Ostruznica (Site 17).

A substrate examination of the Sava River showed that *C. fluminea* was abundant in benthos dominated by fine sand, comparable to this species' habitat in the Danube River. In the Sava River, *C. fluminea* was recorded with relative abundance percentages of up to 34 % of the total benthic community.

In addition, *Corbicula fluminea* and *C. fluminea* have been reported from the Tisza River - at Site 12 (Kanjiza - JDS-ITR National

Tisza Report 2002) and at Site 13 (Zabalj bridge). The Tisza River specimens were collected from the same habitat type as in the Danube and the Sava Rivers, but with a lower population density (up to 0.43% of total benthic community).

Our investigation showed that *C. fluminea* is particularly abundant at two sites in the Danube River (Sites 1 and 8), and one in the Sava River (Site 16), with relative abundance up to 27, 26, and 28 % of the total macroinvertebrate community, respectively. Substrates at Sites 8 and 16 (Figure 2) are predominantly composed of fine sand. The dense population at Oresac (Site 1) was observed in the side-channel, in the region of slow current, with a higher ratio of silt-clay and very find sand (mineral substrate classification according to Verdonschot 1999: grains not visibly perceptible; <0.125 mm), than within the other sites of distribution.

The other morphotype, *C. fluminalis* was recorded in the Danube River - Stara Palanka/ Ram (Site 8; 0.2 % of total macroinvertebrate abundance), Belgrade/Pancevo bridge (Site 10; two specimens), as well as from the Sava River – Makis (Site 11) and Sabac (Site 16). According to available data, the abundance of *C. fluminalis* is lower than of *C. fluminea* within the coexisting habitats (Annex). The specimens of *C. fluminalis* were collected in the same habitat type as *C. fluminea*.

The fast dispersal of Asian clams along the investigated area confirmed the theory that waterways are suitable recipient areas for bioinvasions. Asian clams were not found in any investigated sites other than those listed in the Annex.

## Discussion

Two morphotypes of Asian clams occurred in investigated waters: *C. fluminea* (Figure 1) and *C. fluminalis* (Figure 2). The taxonomic status of those taxa is still unclear (Korniushin 2004), so we consider them as morphotypes, rather than as individual species.

During the study, *C. fluminea* was found at 16 sites, while *C. fluminalis* was observed at 4 sites (Figure 3). The morphotype *C. fluminea* is widely distributed along the entire Serbian stretch of the Danube and the Sava River. *C. fluminea* has been also found at two sites at the Tisza River.

*C. fluminea* appears to be well adapted to particular aquatic ecosystems. According to our investigations, it was limited to large, potamon-

type Rivers – the Danube, the Tisza and the Sava and it was not found elsewhere in Serbia. Those watercourses are characterized as heavily modified, influenced by hydro-morphological changes and organic pollution and exposed to intensive ship traffic (SCG ICPDR National Report 2004). *C. fluminea* was frequently present in samples, sometimes with a high population density.

*C. fluminalis* was rare in terms of Serbian distribution. According to the present data, *C. fluminalis* is found only at two sites at the Danube River, as well as two in the Sava River. Both taxa were found within habitats where the substrate consisted mostly of fine sand.

The distribution of *Corbicula*, as well as some other invertebrate taxa, *Branchiura sowerbyi* (Paunovic et al. 2005), *Anodonta woodiana* (Paunovic et al. 2006) and *Orconectes limosus* (Pavlovic et al. 2006), indicated that heavily modified navigational waterways are suitable recipient areas for the introduction and adaptation of invasive species.

Freshwater bivalves of the genus *Corbicula* are autochthonous fauna in tropical and subtropical regions of Africa, Asia, the Malaysian Archipelago, the Philippines, New Guinea and Eastern Australia (Morton 1986).

During the 20<sup>th</sup> century, the clams were introduced to Europe (Mouthon 1981, Bij de Vaate and Greijdanus- Klaas 1990, Bij de Vaate 1991, Swinnen et al. 1998, Arujo et al. 1993, Csányi 1999, Berneth et al. 2002, Paunovic 2004) and to America (Ituarte 1981, Counts 1986).

If we consider the introduction of Asian clams into the Danube Basin, Corbicula fluminea was first reported in 1991 from the Rhine (Kinzelbach 1991). Further, during the investigation of the Hungarian sector of the Danube River, Csányi (1999) reported C. fluminea together with C. fluminalis in the vicinity of the nuclear power plant at Paks. Several new sites of C. fluminea in the Danube River were revealed in 2000 during the Bioindicator Study (VITUKI 2000) from the lower Serbian Danube: Smederevo (river km 1115), Mala Vrbica (river km 924) and Radujevac (river km 849). This invasive species proved to be more wide spread on the lower Danube section during the JDS survey (Berneth et al. 2002).

The history of the Asian clam invasion, vectors of introduction and dispersal, as well as consequences of invasion are well discussed for the United States (Counts 1986), since it was first observed a long time ago, during the first

quarter of the 20<sup>th</sup> century (Burch 1944, Counts 1986). Counts (1986) reviewed the dispersal mechanisms of the clam, which include transport by birds, accidental transport with sand or gravel, and release as bait or as aquarium specimens.

The introduction and spread of Asiatic clams along the Danube River seems to be connected with shipping, primarily via exchange of ballast water, as well as with the introduction of fish species from Asia. The connection between the introduction of Chinese fish species and other mussel species (Chinese pond mussel, *Anodonta woodiana*) has already been indicated (Paunovic et al. 2006).

Our results, together with previous investigations (Csányi 1999, 2002, VITUKI 2000, Berneth et al. 2002), indicate that *C. fluminea* is rapidly spreading along the Danube River. Bearing in mind that previous investigations did not report *Corbicula* in Serbian waters (Arambasic 1994), and taking into account the fact that a dense population was observed when *C. fluminea* was first recorded, then the period between 1980 and 1995 could be considered as the time of introduction. This time scale is supported by the first report of *C. fluminea* in neighbouring Hungary in 1998 (Csányi 1999).

The results presented confirm that the Danube River is one of the most important invasion corridors – the Southern Invasion Corridor, as indicated by Galil et al. (2007).

If we consider the negative impacts concerning the appearance of Asian clams in inland waters, it has been documented that the most prominent effect of the introduction of the Asian clams is bio-fouling of power plant and industrial water systems (Isom 1986, Williams and McMahon 1986). The mass occurrence of *Corbicula* could also cause problems in irrigation canals and pipes (Prokopovich and Hebert 1965, Devick 1991), as well as in drinking water supply facilities (Ingram 1959, Smith et al. 1979, Clarke 1981). At the time of writing, similar biofouling problems have not been reported from Serbia.

The other aspect of the appearance of Asian clams is impact to recipient ecosystems. The introduction of Asian clams could alter benthic substrate (Sickel 1986), and create competition with native species for limited resources (Devick 1991). Potential ecological problems deserve attention and further investigations on Asian clams in the region are required.

In NW Europe, Corbicula has been known from the Lower Pleistocene but is absent from the Cromerian Complex, occurring again in the three interglacials following the Anglian/ Elsterian. It appears to be unknown from the last interglacial, except as derived fossils (Meijer and Preece 2000). Corbicula gen. sp. is a characteristic taxa for lower Pleistocene interglacial deposits in Pannonian Plain. Clams that have been usually identified as C. fluminalis are among most well-known interglacial molluscs in the region of the Pannonian Plain. The importance of Asian clams in the Pleistocene can be illustrated by the fact that part of Pleistocene layer (middle Pleistocene – Mindel-Riss Interglacial Periods) is named the Corbicula deposit (Laskarev 1951, Stevanovic 1977).

A comparison between Pleistocene and recent taxa is needed and those results could help in the identification of the evolutionary status of the two recently identified morphotypes with regard to native fauna. Pleistocene Asian clams lived in associations with many other mollusc species that are components of recent native fauna -Fagotia esperi (Ferussac), Theodoxus danubialis (Pfeiffer), Amphimelania holandri (Ferussac), Lithoglyphus naticoides (Müller). The results between the comparison of Pleistocene and recent Corbicula, as well as an analysis of Pleistocene and recent molluscs fauna in the region, could give rise to a discussion on how to treat the European population of Asian clams as an introduction, or as natural process of reintroduction, accelerated by human activity.

## Conclusions

Two morphotypes belonging to the genus Corbicula - C. fluminea and C. fluminalis have been established in Serbian waters. Our results, together with previous investigations, show that C. fluminea rapidly spreads along large potamon-type rivers. Both taxa are established within the habitats where the substrate consists mostly of fine sand.

Results indicate that Asian clams are limited to heavily-modified potamon-type rivers. Although negative effects of the introduction of Asian clams on industrial facilities have been documented for other recipient areas, such problems with *Corbicula* have not been reported for Serbia and adjacent areas.

Further investigation on invasive species in regional aquatic ecosystems, as well as on

further spread of Asian clams in particular, is essential in order to determine possible effects to native biotopes.

A joint research effort between hydrobiologists and paleontologists, aimed to compare recent clams with taxa belonging to Pleistocene, is necessary to determine the status of Asian clams in the region, with regard to aligning them as either introduced or reintroduced taxa.

The data presented confirmed that the Danube River is one of the most important invasive corridors in the Palearctic – Southern Invasion Corridor.

## Acknowledgements

The work is supported by European Commission 6th Framework Program - Integrated Project ALARM (contract GOCE-CT-2003-506675) and Ministry of Science and Environmental Protection of the Republic of Serbia, Project No. 143023. We would like to thank the Institute for Waters "Jaroslav Cerni", Belgrade for enabling us to use ArcView 9.0 Software. Special thanks to the reviewer, Dr Frances Lucy, Institute of Technology Sligo, Ireland, for useful comments and language improvements.

## References

- Arambasic M (1994) Composition and structure of mollusc fauna of the Yugoslav part of the Danube and saprobity estimation. In: Janković D and M Jovičić (eds), The Danube in Yugoslavia - contamination, protection and exploitation. Publs. Institute for Biological Research "Siniša Stanković", Institute for Development of Water Resources "Jaroslav Černi", Commision of the European Communities, Brussels, Belgium, Belgrade, pp 124-130
- Arujo RD, Moreno D, Ramos MA (1993) The Asiatic clam Corbicula fluminea (Müller, 1774) in Europe. American Malacological Bulletin 10(1): 39-49
- Berneth H, Tobias W, Stein S, Turowski S (2002) Ecological status characterisation – Macrozoobenthos. In Literathy P Koller-Kreimel V Liska I Joint Danube Survey, Final Report, International Commission for the Protection of the Danube River 33-64
- Bij de Vaate A (1991) Colonization of the German part of the River Rhine by the Asiatic clam, Corbicula fluminea Muller, 1774 (Pelecypoda, Corbiculidae). Bulletin Zoologisch Museum, Universiteit van Amsterdam 13(2): 13-16
- Bij de Vaate A, Greijdanus-Klaas M (1990) The Asiatic clam, Corbicula fluminea Muller, 1774 (Pelecypoda: Corbiculidae), a new immigrant in the Netherlands. Bulletin Zoologisch Museum, Universiteit van Amsterdam 12(12): 173-178
- Burch JQ (1944) Checklist of west American mollusks. Minutes, Concological Club of southern California 38:18
- Cakic P, Lenhardt M, Kolarevic J, Mickovic B, Hegedis A (2004) Distribution of the Asiatic cyprinid *Pseudorasbora parva in* Serbia and Montenegro. *Journal of Fish Biology* 65: 1431-1434, http://dx.doi.org/10.1111/j.0022-1112.2004. 00525.x

- Clarke AH (1981) Corbicula fluminea in Lake Erie. Nautilus 95(2): 83-84
- Counts CL (1986) The zoogeography and history of the invasion of the United States by *Corbicula fluminea* (Bivalvia: Corbiculidae). *American Malacological Bulletin, Special Edition* 2: 7-39
- Csányi B (1999) Spreading invaders along the Danubian highway: first record of Corbicula fluminea (O.F.Müller 1774) and C. fluminalis (O.F.Müller1774) in Hungary (Mollusca, Bivalvia). Folia Historico Naturalia Musei Matraensis 23: 343-345
- Csányi B (2002) Joint Danube Survey: Investigation of the Tisza River. International Commission for the Protection of the Danube River, pp 1-135
- Devick WS (1991) Patterns of introductions of aquatic organisms to Hawaiian freshwater habitats. Pages 189-213 in New Directions in Research, Management and Conservation of Hawaiian Freshwater Stream Ecosystem. Proceedings Freshwater Stream Biology and Fisheries Management Symposium. Department of Land and Natural Resources, Division of Aquatic Resources, Honolulu, HI
- Galil BS, Nehring S, Panov VE (2007) Waterways as invasion highways – Impact of climate change and globalization. In: Nentwig W (ed), Biological invasions. Ecological Studies, Springer, Berlin 193, pp 59-74, http://dx.doi.org/ 10.1007/978-3-540-36920-2\_5
- Ingram WM (1959) Asiatic clams as potential pests in California water supplies. *Journal of American Water Works Association* 51(3): 363- 370
- Isom BG (1986) Historical review of Asiatic clam (*Corbicula*) invasion and biofouling of waters and industries in the Americas. *American Malacological Bulletin, Special Edition* No. 2: 1-5
- Ituarte CF (1981) Primera noticia acerca de la presencia de pelecipodos asiaticos en el area rioplatense. *Neotropica* 27: 79-82
- JDS-ITR National Report (2002) Report on the joint investigation of the Danube River on the territory of the FR Yugoslavia within the international JDS-ITR Program. Republic of Serbia, Ministry for Protection of Natural Resources and Environment, Federal Hydro-Meteorological Institute, Belgrade, pp 1-131
- JDS-ITR National Tisza Report (2002) Report on the joint investigation of the Tisza River on the territory of the FR Yugoslavia within the international JDS-ITR Program. Republic of Serbia, Ministry for Protection of Natural Resources and Environment, Federal Hydro-Meteorological Institute, Belgrade, pp 1-52
- Kinzelbach R (1991) Die Körbchenmuscheln Corbicula fluminalis, Corbicula fluminea und Corbicula fluviatilis in Europa (Bivalvia: Corbiculidae). Mainzer Naturwissenschaftliches Archiv 29: 215-228
- Korniushin AV (2004) A revision of some Asian and African freshwater clams assigned to *Corbicula fluminalis* (Müller, 1774) (Mollusca: Bivalvia: Corbiculidae), with review of anatomical characters and reproductive features based on museum collections *Hydrobiologia* 529: 251-270, http://dx.doi.org/10.1007/s10750-004-9322-x
- Laskarev V (1951) Sur la stratigraphie des depots quaternaires de la Vojvodina. Annales Geologiques de la Peninsule Balkanique. 19: pp 1-19, Belgrade
- Meijer T, Preece RC (2000) A review of the occurrence of Corbicula in the Pleistocene of North-West Europe. -Geologie en Mijnbouw (Netherlands Journal of Geosciences) 79 (2/3): 241-255
- Morton B (1986) Corbicula in Asia an updated synthesis. American Malacological Bulletin, Special Edition No. 2: 113-124

- Mouthon J (1981) Sur la presence en France et en Portugal de Corbicula (Bivalvi and Corbiculidae) onginaire d'Asia. *Basterie* 45:109-116
- Paunović M (2004) Qualitative composition of the macroinvertebrate communities in the Serbian sector of the Sava River. *International Association for Danube Research* 35: 349-354
- Paunovic M, Cakic P, Hegedis A, Kolarevic J, Lenhardt M (2004) A report of *Eriocheir sinensis* (H. Milne Edwards, 1854) [Crustacea: Brachyura: Grapsidae] from the Serbian part of the Danube River. *Hydrobiologia* 529: 275-277, http://dx.doi.org/10.1007/s10750-004-5493-8
- Paunovic M, Miljanovic B, Simic V, Cakic P, Djikanovic V, Jakovcev-Todorovic, D Stojanovic, B Veljkovic A (2005) Distribution of non-indigenous tubificid worm Branchiura sowerbyi (Beddard, 1892) in Serbia. Biotechnology and Biotechnological Equipment 3: 91-97
- Paunovic M, Csányi B, Simic V, Stojanovic B, Cakic P (2006) Distribution of Anodonta (Sinanodonta) woodiana (Rea, 1834) in inland waters of Serbia. Aquatic Invasions 1(3): 154-160, http://dx.doi.org/10.3391/ai.2006.1.3.10
- Pavlović SZ, Milošević SM, Borković SB, Simić VM, Paunović MM, Žikić RV, Saičić ZS (2006) A report of Orconectes (Faxonius) limosus (Rafinesque, 1817) [Crustacea: Decapoda: Astacidea: Cambaridae: Orconectes: Subgenus Faxonius] in the Serbian part of the River Danube. Biotechnology and Biotechnological Equipment 1: 53-56
- Prokopovich NP, Hebert DJ (1965) Sedimentation in the Delta-Mendota Canal. Journal of the American Water Works Association 57: 375-382
- SCG ICPDR National Report (2004) National Report of Serbia and Montenegro – ICPDR Roof Report, Part B. http://www.icpdr.org
- Sickel JB (1986) Corbicula population mortalities factors influencing population control. American Malacological Bulletin, Special Edition No. 2: 89-94
- Simonovic P, Paunovic M, Popovic S (2001) Morphology, Feeding, and Reproduction of the Round Goby, Neogobius melanostomus (Pallas), in the Danube River Basin, Yugoslavia. Journal of Great Lakes Research 27(3): 281-289, http://dx.doi.org/10.1016/S0380-1330(01)70 643-0
- Simonovic P, Maric S, Nikolic V (2006) Occurrence of paddlefish *Polyodon spathula* (Walbaum, 1792) in the Serbian part of the lower River Danube. *Aquatic Invasions* 1:183-185, http://dx.doi.org/10.3391/ai.2006.1.3.13
- Smith AL, Mula A, Farkas JP, Bassett DO (1979) Clams a growing threat to inplant water systems. *Plant Engineering* 1979: 165-167
- Stevanović P (1977) Kvartar (antropogen). Opšti pregled facija i njihovo rasprostranjene s posebnim osvrtom na prelesne, lesne i antropogene naslage severne Srbije. Geologija Srbije II-3, Stratigrafija (Kenozoik), Univerzitet u Beogradu, 357-417, Beograd. [Quarter (anthropogen). General overview of layers and its distribution with special reference to proeloess, loess and anthropogenic layers of North Serbia]
- Swinnen F, Leynen R, Sablon L, Duvivier L, Vanmaele R (1998) The Asiatic clam Corbicula (Bivalvia: Corbiculidae) in Belgium. Bulletin del l'Institute Royal des Sciences Naturelles de Belgique. Biologie 68: 47-53
- Verdonschot PFM (1999) Micro-distribution of oligochaetes in as soft-bottomed lowland stream (Elsbeck; The Netherlands). *Hydrobiologia* 406: 149-163, http://dx.doi. org/10.1023/A:1003796403364

- VITUKI (2000) Study on Bioindicators, Inorganic and Organic Micropollutants in Selected Bioindicator Organisms in the River Danube and its tributaries. Final Report to the ICPDR. pp 1-58
- WFD (2000) Water Framework Directive Directive of European Parliament and of the Council 2000/60/EC – Establishing a Framework for Community Action in the Field of Water Policy

#### Supplementary material

The following supplementary material is available for this article:

Annex. Records of C. fluminea and C. fluminalis in Serbia.

Williams CJ, McMahon RF (1986) Power station entrainment of Corbicula fluminea (Müller) in relation to population dynamics, reproductive cycle and biotic and abiotic variables. American Malacological Bulletin, Special Edition 2: 99-111

Site No. (Map Ref.)	Location (River, site name, river- kilometer	Record coordinates			Relative	Relative	
		Latitude, °N	Longitude, °E	Record date	abundance of <i>C. fluminea</i>	abundance of <i>C. fluminalis</i>	Collector
1	Danube, Oresac, 1126	44°39'41''	20°48'05"	1998	4		Simić
2	Danube, Smederevo, 1117	44°40'01''	20°55'19"	2000/2001	1		Csányi
3	Danube, Mala Vrbica, 926	44°36'20''	22°42'11''	2000	2		Csányi/Paunović
4	Danube, Radujevac, 849	44°15'04''	22°41'19"	2000	UN		Csányi
5	Danube, Bezdan, 1429	45°52'26''	18°49'58''	2001	1		Csányi/Paunović
6	Danube, Backa Palanka, 1300	45°13'52''	19°21'42''	2001	1		Csányi/Paunović
7	Danube, Novi Sad, 1252	45°15'40''	19°53'09''	2001	2		Csányi/Paunović
8	Danube, Stara Palanka, 1077	44°49'17''	21°20'00''	2001	4	1	Csányi/Paunović
9	Danube, Tekija, 954	44°41'59''	22°24'47''	2001	3		Csányi/Paunović
10	Danube, Pancevo bridge, 1166	44°49'54''	20°29'38"	2002		UN	Knežević/Nenadić
11	Sava, Makis, 15	44°46'21"	20°21'05''	2002	1	UN	Paunović
12	Tisza, Kanjiza, 148	46°04'26''	20°03'36''	2001	2		Csányi/Paunović
13	Tisza, Zabalj bridge, 38	45°23'53"	20°12'39''	2003	2		Paunović
14	Sava, Jamena 195	44°52'21''	20°21'05''	2006	3		Paunović
15	Sava, S. Mitrovica, 136	44°57'55"	19°36'01''	2006	3		Paunović
16	Sava, Sabac, 104	44°46'17''	19°42'15''	2006	4	1	Paunović
17	Sava, Ostruznica, 17	44°43'19"	20°18'15"	2006	2		Paunović

Annex. Records of C. fluminea and C. fluminalis in Serbia